# CONTACT MANGEMENT SYSTEM USING PYTHON

Mr. G.Rama Rao<sup>1</sup>, T. Akhila<sup>2</sup>, M. Kalpana<sup>3</sup>, Md. Abbas Ali<sup>4</sup>, V. SurajNaik<sup>5</sup>

<sup>1</sup>Assistant Professor, Department of CSE

<sup>2,3,4,5</sup> UG Students, Department of CSE

Itsmerams@gmail.com, thotteakhila79@gmail.com, abbasalimohammad8165@gmail.com, kalpanamanda415@gmail.com, surajnaik42523@gmail.com,

Christu Jyothi Institute of Technology & Science, Jangaon, Telangana, India

#### **Abstract:**

Effective management of personal and professional contacts is essential in today's communication-driven world. However, manual contact organization often leads to cluttered records and missed follow-ups. This project presents a desktop-based **Contact Management System** built using **Python and Tkinter**, integrated with **SQLite** for data persistence. The system allows users to add, view, update, delete, and search contacts easily. It includes features like gender selection, address and email validation, and phone number verification to ensure accurate data entry.

To enhance usability, the system supports a **Favorites** module, allowing users to mark and view priority contacts. A **search functionality** helps in quickly locating specific entries, while validation logic ensures only correct data is stored. The software mimics real-world contact handling challenges and provides a simple yet effective solution for managing them.

This project reflects on contact importance criteria such as **recency** and **frequency of interaction**, implemented practically through database design and a user-friendly interface. Future enhancements may include communication history tracking, integration with email clients, or support for exporting/importing contacts.

*Keywords*: Tkinter, SQLite, Graphical User Interface (GUI), Contact Management System, Event-Driven Programming, Human-Computer Interaction (HCI), CRUD Operations, Favorites Feature, Data Validation, Search Functionality, User-Friendly Interface.

### 1. INTRODUCTION

Asynchronous communication has traditionally been theorized through comparisons with face-to-face interactions, with early research emphasizing the lack of non-verbal cues such as gaze and gesture. While media differences are important, this perspective overlooks key challenges inherent in the persistent nature of asynchronous communication. Platforms like email, voicemail, and online forums (e.g., Usenet) have highlighted the complexity of conversations that unfold over extended periods—days, weeks, or even months—and often involve multiple participants simultaneously.

This temporal and social extension introduces significant issues in managing conversations and maintaining interpersonal connections. Users often struggle to track the status and content of ongoing conversations, along with remembering identities, contact details, and relevant expertise of communication partners. The growing volume of contacts—exacerbated by tools like distribution lists—compounds the challenge of contact overload.

Thus, contact management emerges as a vital area of concern, requiring users to make deliberate choices about which contacts are important and what information should be preserved about them. This project addresses these challenges by offering a contact management system designed to assist users in organizing, updating, and prioritizing interpersonal contact information effectively, through a user-friendly graphical interface developed using Python's Tkinter and SQLite.

#### 2. LITERATURE SURVEY

- Guzdial (2004) emphasized the importance of simple and accessible programming environments for novice developers, highlighting Python and Tkinter as effective tools for building educational and user-centric desktop applications.
- Grudin (1994) discussed challenges in human-computer interaction (HCI), particularly in designing intuitive interfaces that align with users' real-world mental models—principles reflected in the GUI design of contact management systems.
- Shneiderman & Plaisant (2005) outlined key interface design principles such as consistency, feedback, and user control, which are directly applied in the development of user-friendly data entry and modification forms in Tkinter-based applications.
- Hinze et al. (2006) examined personal information management systems and emphasized the need for robust contact handling, including filtering, updating, and favoriting contacts—features that are embedded in modern contact management tools.
- Patel & Shah (2019) implemented a contact book system using Java Swing and MySQL, showcasing similar database-driven interaction patterns as seen in SQLite-backed Python applications.

#### 3. PROPOSED SYSTEM

The proposed system is a Python-based Contact Management System featuring a graphical user interface developed with the tkinter module and a lightweight database using SQLite. It

allows users to add, update, delete, and search contact information such as name, phone number, email, and address. The interface is user-friendly, providing clearly labeled fields, interactive buttons, and visual confirmation messages for successful operations. The system ensures data validation to prevent incorrect entries and includes sorting and searching functionalities to efficiently manage large contact lists. The architecture follows a modular and event-driven design, separating the user interface, database handling, and core logic components to ensure maintainability, scalability, and ease of future enhancements.

#### **MODULES USED**

#### 1. tkinter

The tkinter module is a built-in Python library used for creating graphical user interfaces (GUIs). It is used to design the contact management system's front-end in a simple and interactive way.

- root = tk.Tk() initializes the main application window.
- Frames are used to structure different sections of the UI (e.g., contact form, button panel, and contact list).
- grid() and pack() methods are used to arrange widgets like labels, entry fields, and buttons.
- Buttons are created for actions like **Add**, **Update**, **Delete**, and **Clear**, each triggering a specific function.
- Entry widgets collect user input for contact details such as name, phone, email, and address.
- Labels are used to display field titles and notifications for success or errors.
- The contact list is displayed using a Listbox or Treeview widget for better visual organization.
- Scrollbars are added for easy navigation through long contact lists.
- Commands like insert\_contact(), update\_contact(), delete\_contact(), and search\_contact() are linked to button actions.
- The interface dynamically updates when a contact is added, edited, or deleted.

# 2. sqlite3

The sqlite3 module provides a lightweight database to store and manage contact records persistently within the application.

A database and table (contacts.db) are automatically created if they don't exist.

- SQL queries (INSERT, UPDATE, DELETE, SELECT) are executed using cursor.execute().
- Database operations are wrapped in functions for adding, updating, deleting, and retrieving contacts.
- Changes are saved permanently using connection.commit().
- The system connects to the database using sqlite3.connect() at the start of the application.

#### **TECHNOLOGIES USED**

# Programming Language: Python

Python is used for both backend logic and GUI development due to its simplicity, readability, and large standard library.

### Framework: Tkinter (for GUI)

Tkinter is used to build the graphical user interface of the application, enabling user interactions through buttons, labels, entry fields, and list views.

# Database: SQLite

SQLite is used as the backend database to store contact records in a structured and persistent format. It is lightweight, file-based, and comes bundled with Python.

# **Software:** Any Python IDE (e.g., PyCharm, VS Code, Thonny)

These IDEs are used for writing, debugging, and running the Python scripts effectively.

## **Operating System:** Windows 10

The system is developed and tested on the Windows 10 platform. It is compatible with other major operating systems like Linux and macOS as well.

#### SYSTEM ADVANTAGES

- Simple and user-friendly graphical interface using Tkinter.
- Efficient contact storage and retrieval using SQLite database.
- Supports basic operations: Add, View, Update, and Delete contacts.
- Provides instant visual feedback for actions like save and delete.
- No external dependencies or complex configurations required.

- Modular and event-driven architecture for easy maintenance.
- No external dependencies or complex configurations required.
- Clearly shows whose turn it is.
- Lightweight and runs smoothly on low-resource systems.
- Search functionality to quickly find specific contacts.

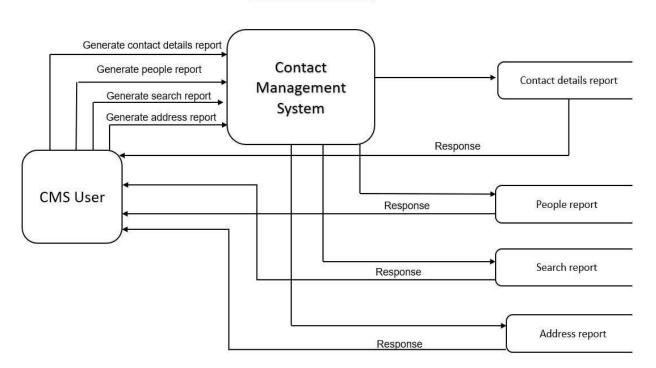
# **Advantages Of Proposed System**

- ➤ **User-Friendly Interface:** The system features a clean and intuitive layout, making it easy for users of all ages to manage contacts efficiently.
- ➤ Efficient Contact Management: Supports adding, editing, deleting, and searching contacts with instant visual feedback, improving user experience.
- **Favorites Feature:** Allows users to mark important contacts as favorites for quick access and better organization.
- ➤ **Data Validation:** Ensures accuracy by validating phone numbers and email addresses during input.
- > **Search Functionality:** Provides quick and flexible searching of contacts to find details instantly.
- ➤ **Offline Usage:** Runs locally using SQLite and Tkinter, requiring no internet connection for full functionality.
- Modular and Maintainable Code: The design separates UI, database, and logic components, making the system easy to maintain and extend.

#### 4. ARCHITECTURE

The architecture of the Contact Management System uses Tkinter for the graphical user interface, separating the contact management logic from the visual components. The system handles user actions such as adding, viewing, searching, updating, and deleting contacts. It features a main menu screen where users select actions and dedicated screens for each function. Event-driven programming through button clicks triggers appropriate functions to manipulate contact data, update the interface, and provide user feedback. The design ensures a modular, maintainable, and user-friendly experience for managing contacts efficiently.


LEVEL -2: DFD



Data flow diagram

### SEQUENCE DIAGRAM

A sequence diagram in Unified Modeling Language (UML) is a kind of interaction diagram that shows how processes operate with one another and in what order. It is a construct of a Message Sequence Chart. Sequence diagrams are sometimes called event diagrams, event scenarios, and timing diagrams.

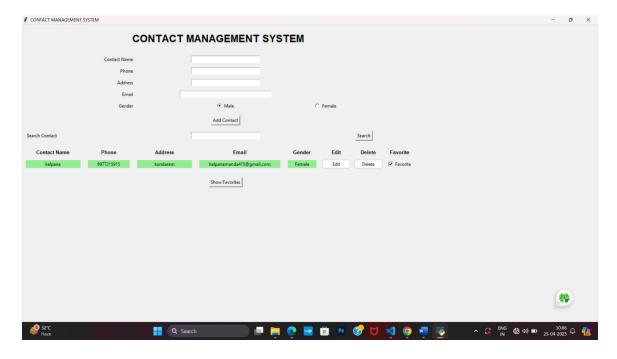


# **5. OUTPUT SCREENS**

# 1 GUI (Actual Gui)

CONTACT MANAGEMENT SYSTEM							
Contact Name							
Phone							
Address							
Email							
Gender		○ Female					
	Add Contact						

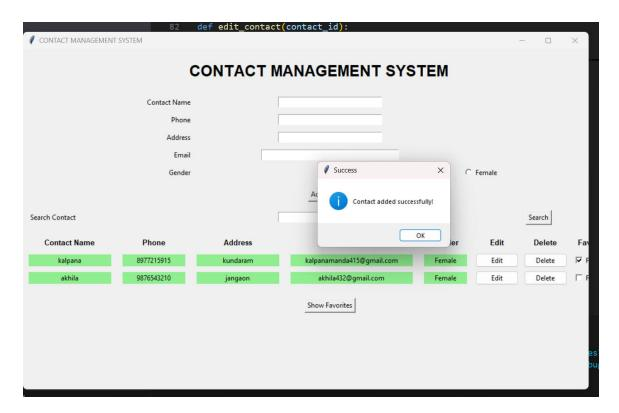
# 2 Adding one all inputs



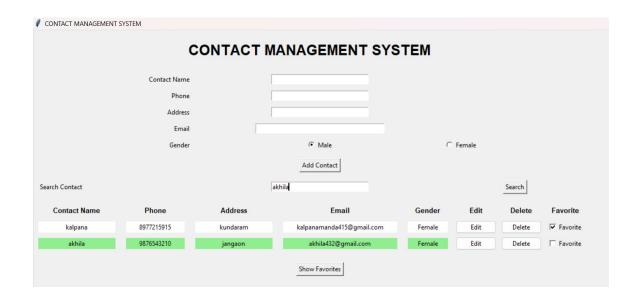
 Submit Button: To submit new contact.

- Search Button: To search any specific contact.
- View All Button: To display all records.
- Reset Button: To reset all fields value
- Delete Button: To delete the selected record.
- Update Button: To update the selected record

# 3 Submit all details and click the submit button



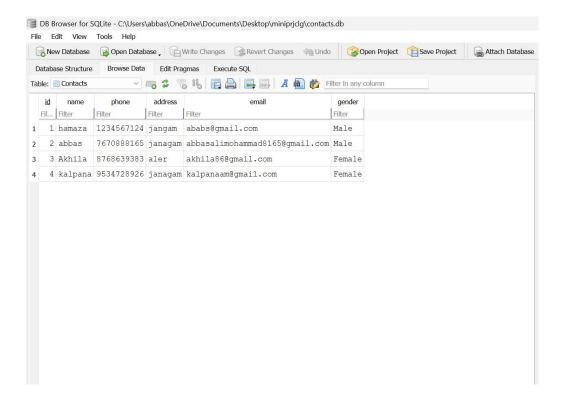
# 4 Showing all the details on GUI



# 5 Now Crud operation like here edit Update

	SYSTEM					
	C	ONTACT M	IANAGEMENT S	SYSTEM		
	Contact Name	[				
	Address	[		_		
	Email Gender		Male     Male     Male	C Female		
		r	Add Contact		[	
Search Contact  Contact Name	Phone	Address	Email		Search	Favorite
akhila	9876543210	jangaon	akhila432@gmail.com	₩ Success ∧	Delete	☐ Favorite
			Hide Favorites	Contact deleted successfully!		
	Contact Name	Phone	Address	OK		
	kalpana	8977215915	kundaram slpa	anamanda415@gmail.coi Female		

# 6 The Details are stored in Sql3 Database



### 6. CONCLUSION

The Contact Management System project effectively demonstrates how Python, combined with the Tkinter library and SQLite database, can be used to build a functional and user-friendly desktop application. This project offers essential features such as adding, editing, deleting, and searching contacts, along with the ability to mark favorites. The use of form validation ensures that only valid data is stored, enhancing reliability and user experience.

Through this project, key programming concepts such as GUI development, event-driven programming, CRUD operations with databases, and modular coding practices are clearly applied. The intuitive interface and responsive layout provide a seamless experience for users to manage their personal or professional contacts efficiently.

This project lays a solid foundation for further enhancements like importing/exporting contacts, advanced search filters, integrating cloud storage, or even deploying the system as a web or mobile app. Overall, it serves as a practical and educational tool for learners exploring desktop app development using Python.

# 7. FUTURE SCOPE

The Contact Management System project lays a strong foundation for managing personal or professional contacts effectively, but there is significant potential for future enhancements. One major improvement could be integrating cloud-based storage or online database support, allowing users to access their contacts across multiple devices in real-time.

The user interface can be further refined with modern design elements, responsive layouts, and dark/light theme modes for a better user experience. Features like search filters, contact grouping, and profile pictures can be added to make the application more intuitive and user-friendly.

Security enhancements such as password protection, user login authentication, and data encryption can help protect sensitive contact data. Additionally, integrating SMS/email capabilities directly from the app can make communication more seamless.

In the long term, features like import/export to Excel or CSV, Google Contacts synchronization, or even mobile app integration could be explored to broaden usability. These improvements would not only enhance functionality but also provide valuable learning opportunities in areas like networking, UI/UX design, and data security.

#### **REFERENCES**

- [1] Martelli, A. (2006). Python in a Nutshell. O'Reilly Media, Inc.
- [2] Lutz, M. (2013). Learning Python (5th ed.). O'Reilly Media, Inc.
- [3] Grayson, J. (2000). *Python and Tkinter Programming*. Manning Publications.
- [4] TkDocs. (2023). Tkinter 8.6 Reference Guide. Retrieved from https://tkdocs.com
- [5] Ramakrishnan, R., & Gehrke, J. (2002). *Database Management Systems* (3rd ed.). McGraw-Hill.
- [6] Sargent, R., & Shoemaker, D. (2016). *Applied Software Engineering Fundamentals*. Wiley.